

The NightSTAR™

"Compact LED Searchlight"





Main Beam

Intensity/Spread 1.06 Million Candela (approx.), 5° Beam Spread 1 Lux @ 1029 meters, 90 meters wide

Wide Beam

Intensity/Spread 35,000 Candela, 25° Beam Spread 1 Lux @ 187 meters, 83 meters wide

Beam Speed Fastest 40° per sec., Slowest 0.5° per sec.

Color Temperature 5600K

Light Source Long-life LEDs, 20,000+ Hours

Power and Voltage 200 Watts @ 12VDC or 24VDC

Size and Weight 218mm (H) x 262mm (W) x 249mm (D), 21.5lb (9.8kg)

Horizontal Rotation Continuous unlimited 360° with no stop points

Vertical Span +30° Up and -30° Down (60° total) **Environmental** IP66 (Searchlight and Joystick)

Temperature Range -20 °C to +50 °C ambient air temperature

Finish Salt-resistant, scratch-resistant powder coat

Materials Marine Grade Aluminum w/Stainless Fasteners

Mounting Standard or Inverted – Auto sensing

Joystick Controller Proportional speed throughout continuous spectrum

Auto-Sweep Horizontal scanning function with user configurable range

Auto-Home Automatically returns to Home Position

Distress Beacon Rotation and SOS signal during emergency

High Powered Strobe Disorienting Nonlethal Deterrence

Intelligent Switching Same Joystick selects/controls other searchlights

OPTIONS

Multiple Joysticks More than one joystick controls same searchlight

TimeZero® Integration Gateway Box provides RADAR/AIS Tracking, GPS MOB, etc.

ACR Conversion Kit ACR RCL-100 mounting conversion kit

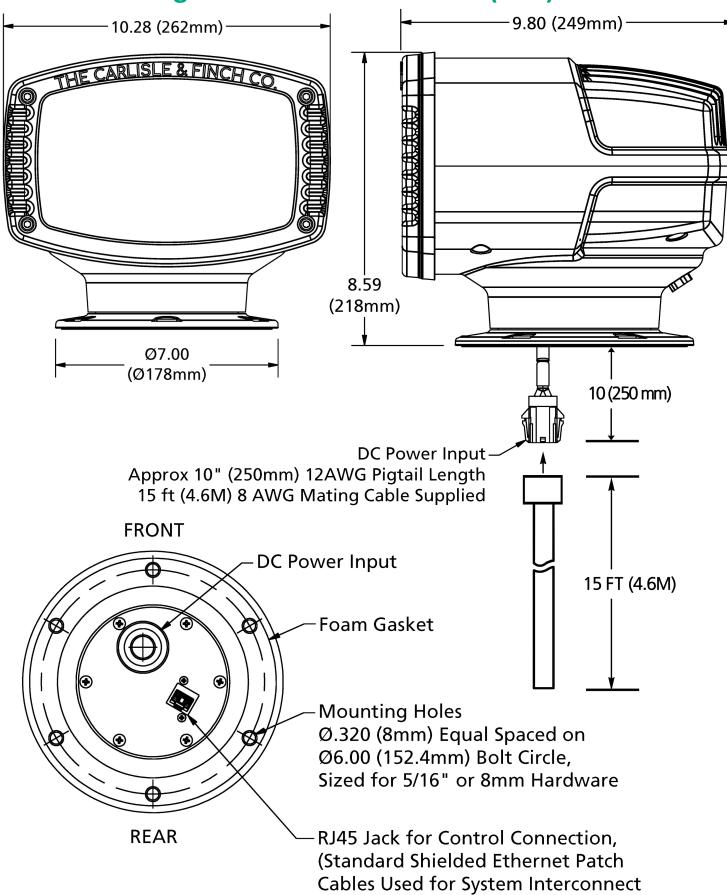
Riser Kit 1-inch (25.4mm) riser increases space for cabling/mounting

Powerful Unique Features

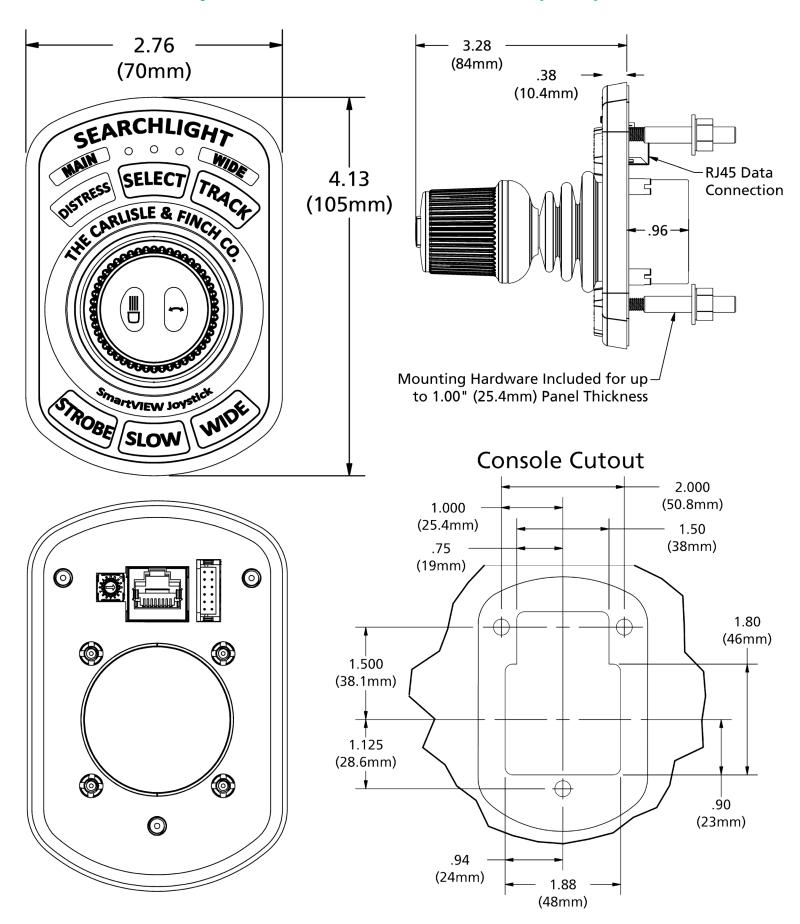


Sleek Proportional Speed Control

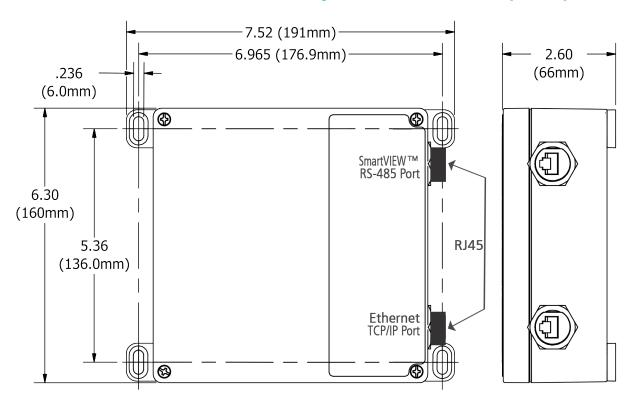
Searchlight Dimensions in inches (mm)



Joystick Dimensions in inches (mm)



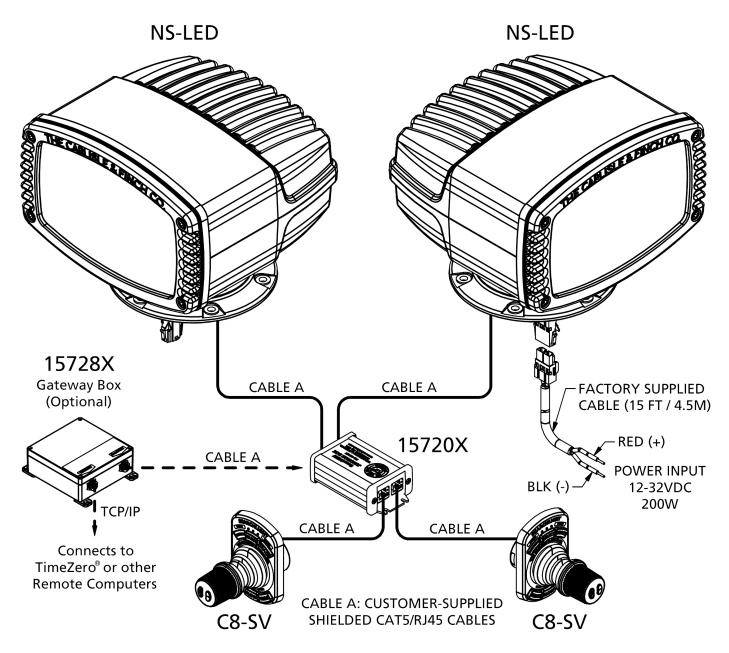
SmartVIEW™Gateway Box in inches (mm)



How to specify a system:

MODEL NUMBER	DESCRIPTION
NS-LED	NightSTAR™ Searchlight
	Same model for Inverted mounting
C8-SV	Proportional Speed Joystick Controller
	Same model for indoor and outdoor mounting
	OPTIONS and ACCESSORIES
15720X	Junction Box, for multiple controllers or searchlights
15728X	SmartVIEW™ Gateway Box, provides TCP/IP Ethernet
	Interface
K15697	Riser, allows extra space for cable entry or longer mounting screws
K15696	ACR Mounting Adapter Plate
K15695	ACR Mounting Riser, contoured for smaller molded ACR mounting bases
15723	15-ft Power Cable Assembly, included with
	NS-LED searchlight, but may be ordered separately
15759X	Joystick Surface Mount Adapter, used if limited depth is available behind panel
PS15532	100-240VAC to 24VDC Power Supply

NightSTAR™ System Wiring



The above example shows two searchlight systems installed, which allows both Joysticks to select, and control, either of the two searchlights onboard. An indicator light on the Joystick Panel, communicates which searchlight is being controlled. The junction box 15720X is required whenever there is more than one Joystick, or when the optional 15728X SmartVIEW™ Gateway Box is ordered. If more ports are required beyond the 2-port limit on the 15270X junction box, then a second box can be daisy-chained. The optional SmartVIEW™ Gateway Box, provides a TCP/IP Connection to a remote computer, as well as to the TimeZero® Navigation System. The TimeZero integration allows Radar Tracking, AIS Tracking, GPS Man Overboard capability, etc.